These cards are designed to be printed on A4 paper, double-sided. The cards can then be cut out and down to size (A6). There are 6 cards in total; with the image on one side and the instructions on the reverse. Alternatively, you can save the digital version PDF to your portable device and show the cards on your screen.

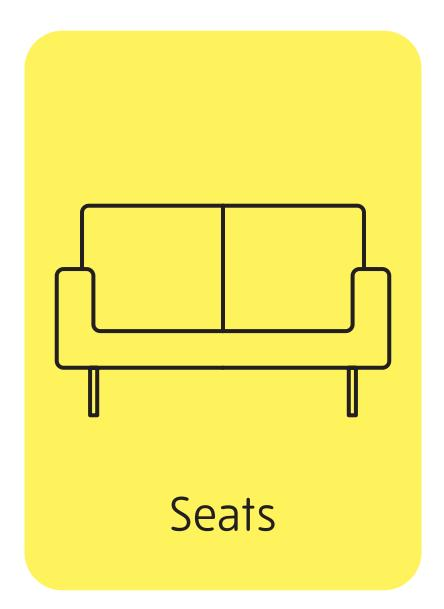
This page is left intentionally blank



Show this card to Tate staff if you need someone to show you where the nearest toilet is located.



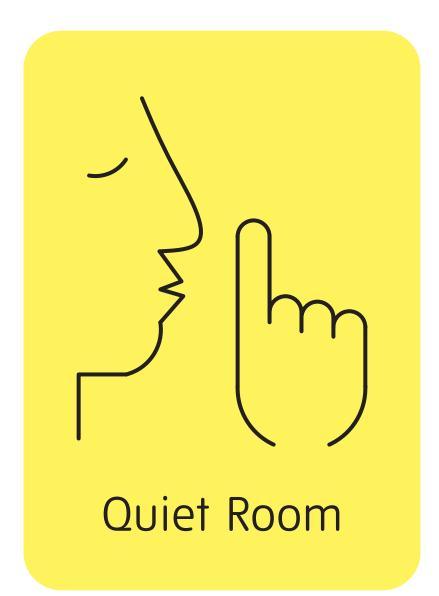
Show this card to Tate staff if you need someone to show you where the nearest café is located.



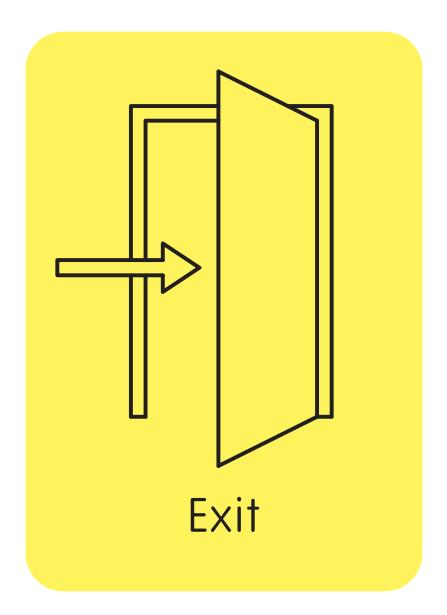
Show this card to Tate staff if you need someone to show you where the nearest seat is located.



Show this card to Tate staff if you need someone to show you where the nearest shop is located.



Show this card to Tate staff if you need someone to show you where the quiet room is located.



Show this card to Tate staff if you need someone to show you where the nearest exit is located.